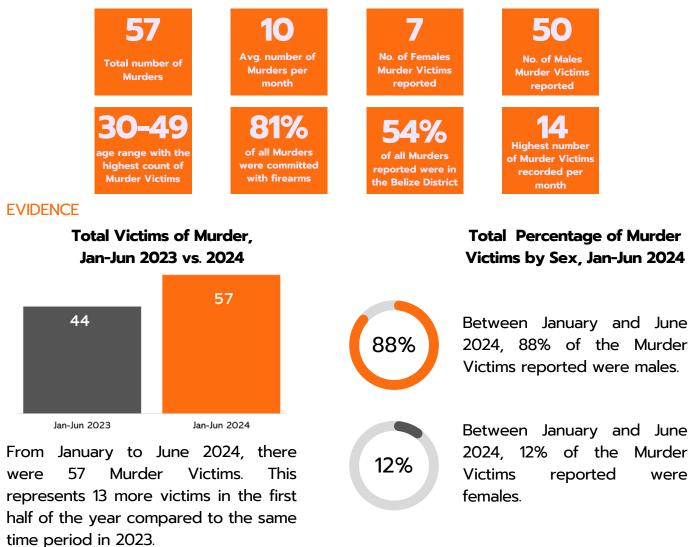




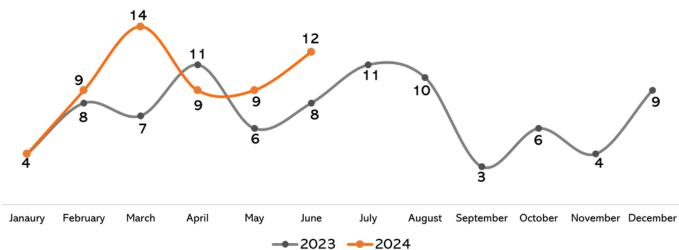
Analysis of the State of Homicide: Murder

January to June 2024

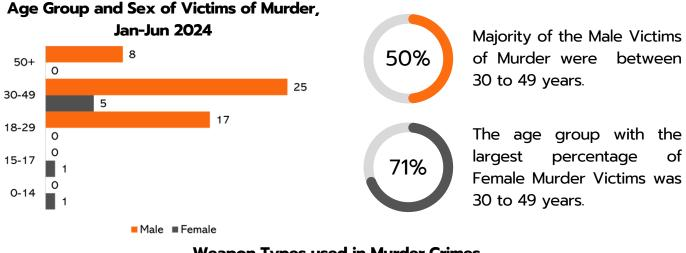
HIGHLIGHTS



Total number of Murders, Jan-Jun 2023 vs. 2024



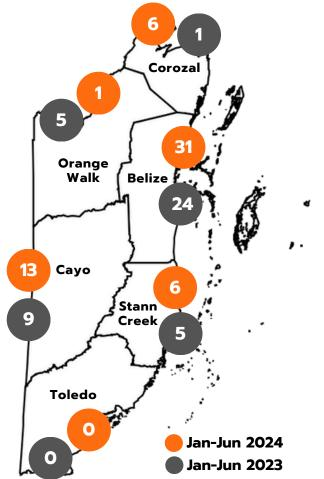
Approximately 10 Murders per month occurred during January to June 2024. The months with the greatest number of victims in 2024 were March with 14 victims followed by June with 12 victims.



Weapon Types used in Murder Crimes, Jan-Jun 2023 vs. 2024

Firearms were used in 81% of all Murders committed (used in 46 out 57 cases). This represents a decrease of 4 percentage points compared to the same time period in 2023. The remainder were committed either with a sharp object or other weapon.



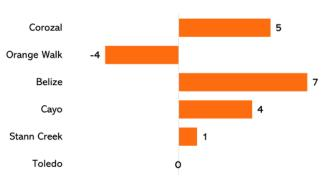


Murders by District, Jan-Jun 2023 vs. 2024

From January to June 2024, the Belize and Cayo Districts remain with the highest number of Murder Victims with 31 and 13, respectively.

When compared to the same period in 2023, the Orange Walk District reflected a decrease. While the Corozal, Belize, Cayo and Stann Creek Districts reflected an increase. The Toledo District reflected no change.

Change in the number of Murder Victims, Jan-Jun 2023 vs. 2024



Data Source: Prepared by the Belize Crime Observatory with official crime data from Belize Police Department (BPD) through the Joint Intelligence Coordinating Center.

If you would like to learn more about the BCO or get more information contact us at:



